### Low Volume Road (LVR)

All cells and some sub-cells shown from a centerline perspective at the east and west ends of the cells.

> Len Palek June 2014

# Cell 24, Asphalt Aging Study

Cell 24, Looking East

Cell 24, Looking West



#### Cell 85, Pervious Concrete over Sand

Cell 85, Looking East

#### Cell 85, Looking West



# Cell 86, Porous Asphalt over Sand

Cell 86, Looking East

#### Cell 86, Looking West



#### Cell 87, Pervious/Porous Control Cell

Cell 87, Looking East

#### Cell 87, Looking West



# Cell 88, Porous Asphalt over Clay

Cell 88, Looking East

Cell 88, Looking West



#### Cell 89, Pervious Concrete over Clay

Cell 89, Looking East


#### Cell 89, Looking West



#### Cell 27, HMA over Class-5 on GCBD, 09 Chip-seal

Cell 27, Looking East


Cell 27, Looking West



#### Cell 28, SFDR with Chip-Seal Surface

Cell 28, Looking East

Cell 28, Looking West



# Cell 77, HMA over FDR

Cell 77, Looking East

Cell 77, Looking West



### Cell 78, HMA over Class 6, SFDR Control

Cell 78, Looking East


Cell 78, Looking West



# Cell 79, HMA over FDR w/Fly Ash

Cell 79, Looking East

Cell 79, Looking West



# Cell 31, HMA w/Mesabi Aggregate

Cell 31, Looking East


Cell 31, Looking West



### Cell 32, 5" PCC w/Retro-fit Dowels, 10' Panels

Cell 32, Looking East


#### Cell 32, Looking West



## Cell 52, 7.5" PCC, 15' Panels, Dowels Varied

Cell 52, Looking East


Cell 52, Looking West



### Cell 53, 12" PCC, 15' Panels, 1.5" SS Dowels

Cell 53, Looking East


#### Cell 53, Looking West



### Cell 54, 7.5" PCC, 15' Panels, 1" Dowels

Cell 54, Looking East


Cell 54, Looking West



# West Loop, PCC, Cells 41 - 43

Cell 41, Looking West

Cell 43, Looking West



# Cell 33, Acid Modified HMA (PPA)

Cell 33, Looking East

Cell 33, Looking West



#### Cell 34, Acid Modified HMA (SBS-PPA)

Cell 34, Looking East

Cell 34, Looking West



# Cell 35, Acid Modified HMA (SBS)

Cell 35, Looking East


Cell 35, Looking West



### Cell 36, 6" PCC (Original Cell), 15' Panels w/1" Dowels

#### Cell 36, Looking East


#### Cell 36, Looking West



### Cell 37, 6" PCC (Original Cell), 12' Panels, No Dowels

#### Cell 37, Looking East

#### Cell 37, Looking West



#### Cell 38, 6" PCC (Original Cell), 15' Panels w/1" Dowels, Retrofit Covex? Dowels

Cell 38, Looking East

Cell 38, Looking West



### Cell 39, 4" Pervious Overlay over 6" PCC, 20' Panels, 1" Dowels


Cell 39, Looking East

Cell 39, Looking West



#### Cells 140 & 240, 3" PCC UBOL (Thin and Thick Fabric) over 5.5" to 7.5" Trapezoidal PCC

Cell 140 & 240, Looking East Cell 240 & 140, Looking West



### East Loop, PCC, Cells 44 - 46

Cell 44, Looking East

**Cell 46 Looking East** 

